NOTICE - II ADMISSION TO LKG FOR THE YEAR 2025-2026

Dated- 09.01.2025

DATE	CLASS	TIMINGS	
	LKG – A	9:00 am to 10:00 am 10:00 am to 11:00 am	(Girls) (Boys)
25.01.2025 (Saturday)	LKG - B	11:30 am to 12:30 pm 12:30 pm to 01:30 pm	(Girls) (Boys)
	LKG – C	2:00 pm to 03:00 pm	(Girls)
	LKG – C	9:00 am to 10:00 am	(Boys)
27.01.2025 (Monday)	LKG - D	10:00 am to 11:00 am 11:30 am to 12:30 pm	(Girls) (Boys)
	LKG - E	12:30 pm to 01:30 pm 02:00 pm to 03:00 pm	(Girls) (Boys)

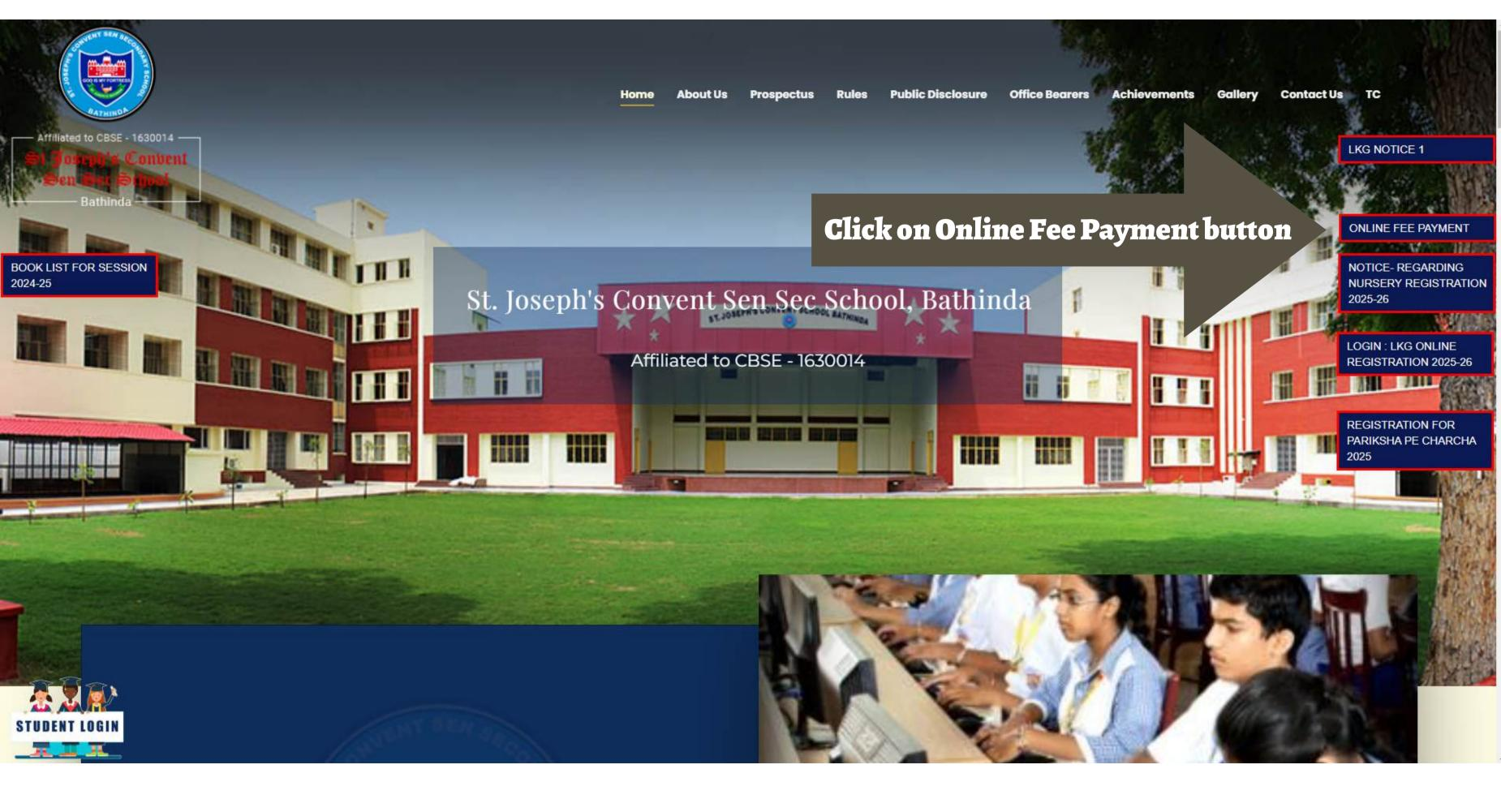
If you fail to admit your ward on the stipulated date and time with the required documents the seat of your ward will be cancelled and transferred to someone else. It is mandatory to bring the receipt of the online payment.

Sr. Ophilia Sr Õphilia Lobo Principal

St Joseph's Convent School Bathinda

Please login LKG online registration portal and check inbox option to know your ward's section and other details

Steps to pay fee online





ONLINE FEE PAYMENT

Kindly read the instructions carefully

✓ Fee portal remains open from 1st to 25th of every month.

Fee portal will remain closed from 26th to 31st of every month

Kindly cross check admission number and students details carefully before paying the school fee. School will not be responsible for wrong transaction done by user. No refund can be claimed.

Please wait for the exact payment status after paying fee online. Do not pay same instalment again if money has been deducted from your account. Fee once paid will not be refunded or adjusted.

Parents/Guardians will kindly preserve the receipts issued to them and produce them in proof of payment of fee when required.

Steps to be followed for Online Fee Payment:-

- 1. Read the Instructions carefully and select "I have read the instructions". Click on 'Proceed for fee payment'
- 2. Login by using admission number of the child and then click on submit.
- 3. Your personal & fee details will be displayed, Confirm the details and click on 'Proceed to pay fees'.
- 4. Payment can be made using debit/credit card or Net banking of any bank. On payment page select your preferred payment mode, enter banking details and click on pay.
- 5. Download the fees receipt by clicking on Print E-Receipt.
- 6. For Class LKG, UKG Do not write KG- before admission number.

Rs. 100/Month late fee will be charged after due date.

I have read the instructions

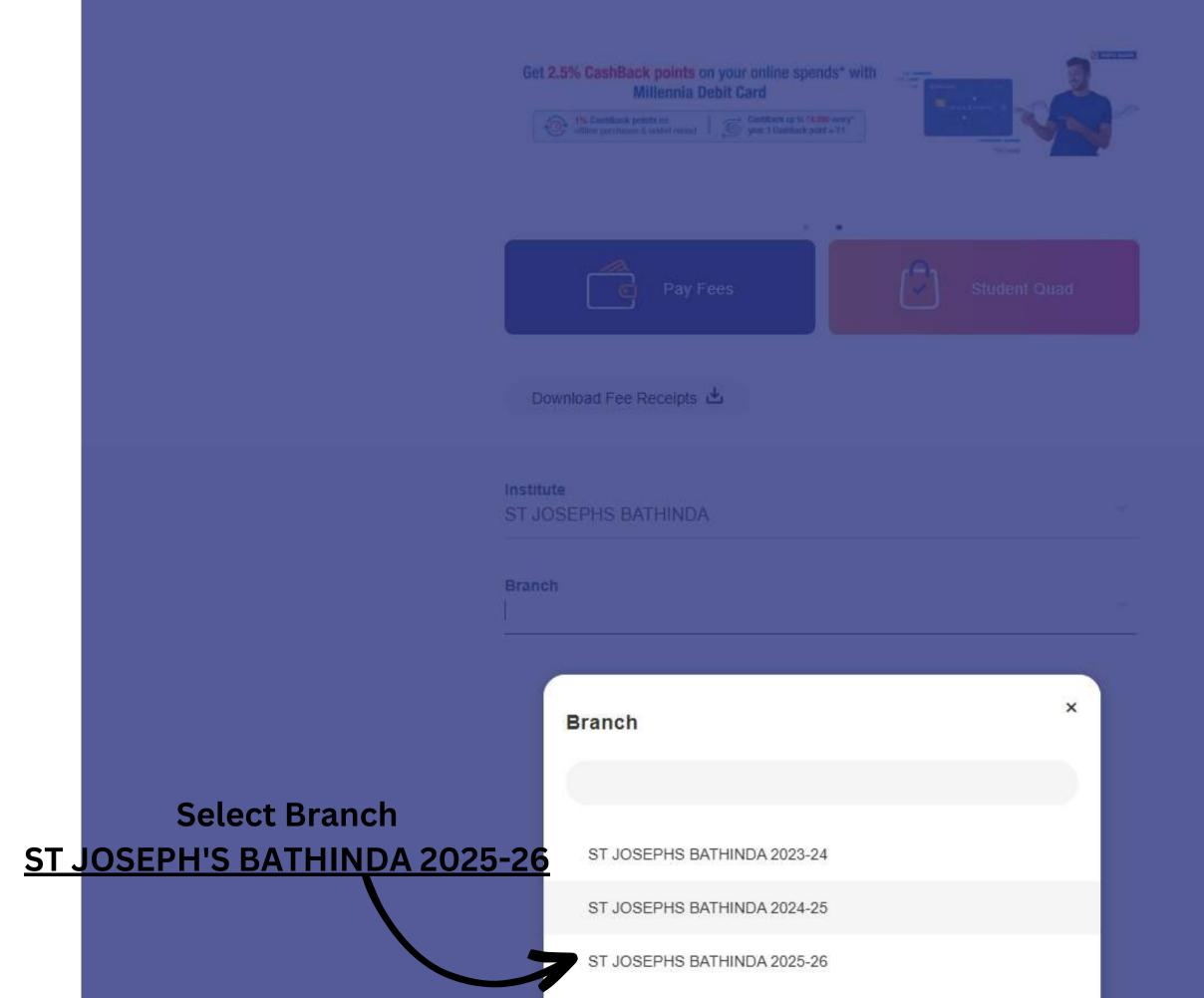
Proceed for LKG, UKG fee Payment

Read instructions carefully, Click on I have read the instructions and proceed for LKG, UKG fee payment



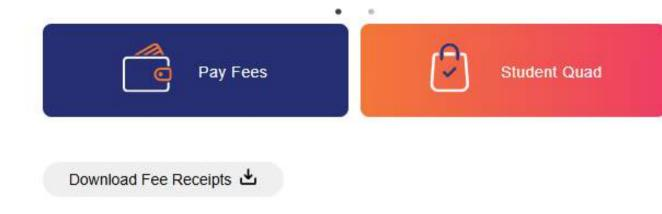
Proceed for Class I to XII fee Payment





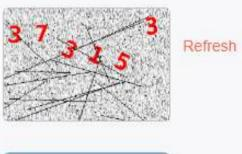






Enter admission number of your ward (Sent through SMS)



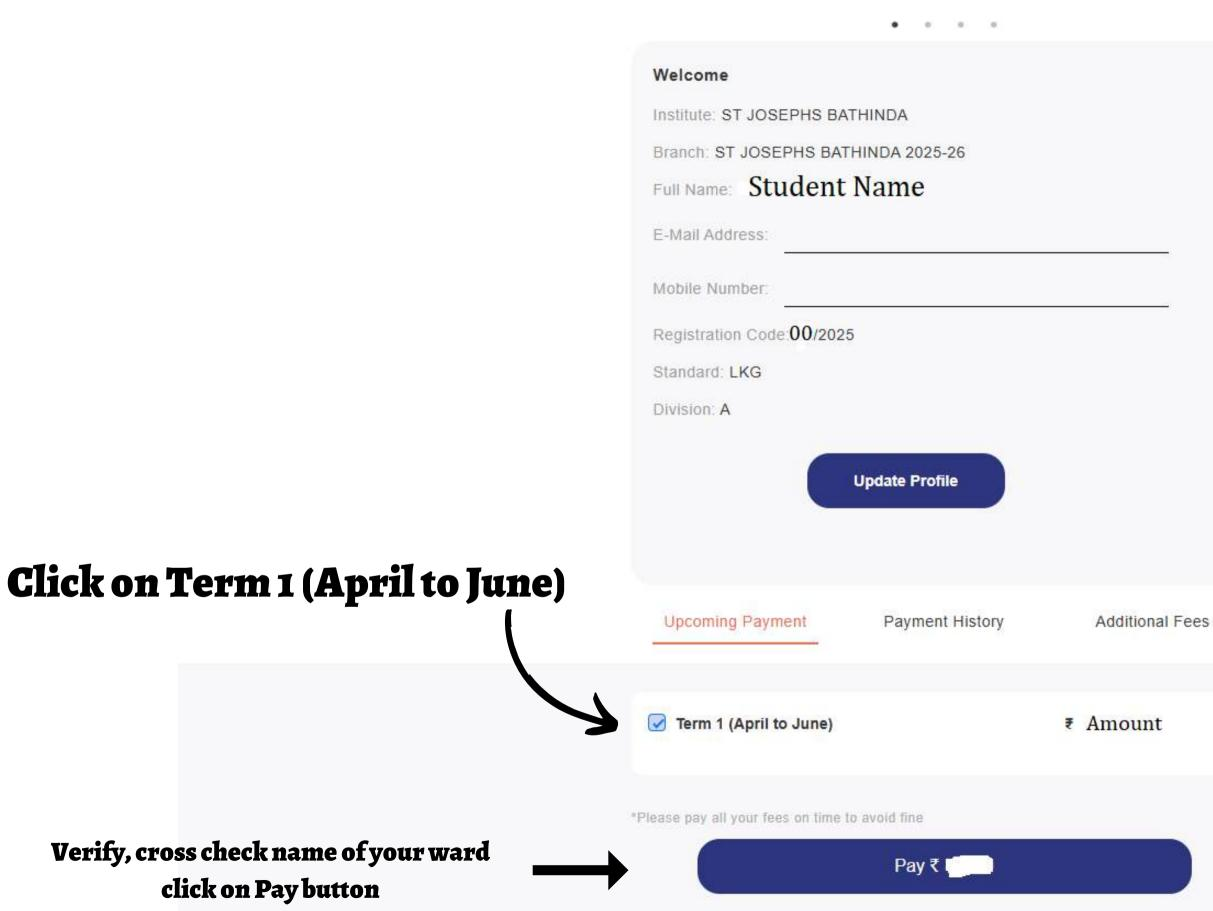


Enter Captcha Value

By logging in, you agree to our Privacy policy & Terms & conditions

Search



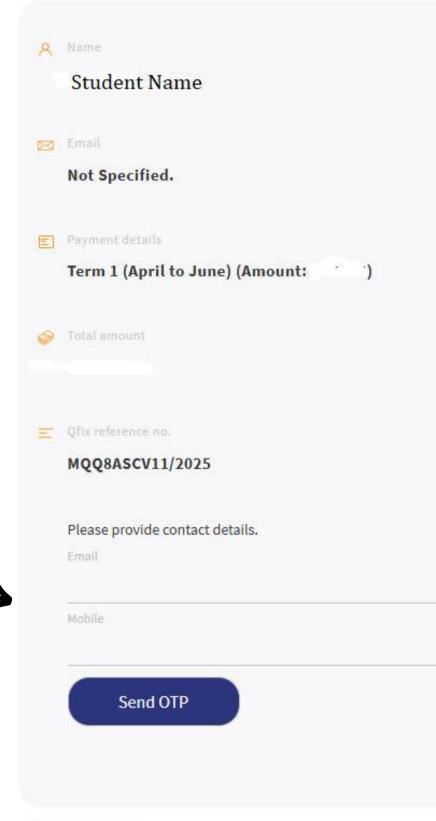








PAYMENT SUMMARY



Enter any email id or mobile number to get OTP

🞧 Return Home



Payment Options

Net Banking

O UPI

Credit / Debit Card

Select mode of

payment

Credit / Debit Card Card number * payment & proceed for Card holder name * Valid thru* CVV* MM / YY **Make Payment Cancel Payment** (Vicita) Verified by VISA Mastercard TOUCAN

Copyright @ 2020 QFix Payment Services Ltd. All rights reserved

Transaction will be expired in 4 minutes 47 seconds.



Payment Summary

8	Name		
å	Qfix reference no. KSOAAN0X22/2025		
	Total amount ₹ 46750.00		
3	yment Breakup		
3	yment Breakup m 1 (April to June)	₹	23
Ter		₹·	₹ 0
Ter Tota	m 1 (April to June)	₹·	₹ 0 ₹0

You can pay through Debit, Credit card, Net banking, UPI Please make sure Online Banking of your card is enabled